www.soundexp.org PO Box 1390, Port Townsend WA 98368 (360)379-0438 | Fax (360)379-0439 | programs@soundexp.org

EDUCATOR PACKET

SOUND STUDIES



educate inspire empower Photo: Elizabeth Becker



TABLE OF CONTENTS

Please feel free to copy and distribute any portion of this publication to your students and their families.

Packet Contents

General Information

Welcome Letter	Page 2
Sound Experience Mission & Values	Page 3
Group Leader Checklist	Page 4
Shipboard Rules & Guidelines	Page 5
Health and Wellness Policy	Page 6
Gear List	Page 7
What to Expect	Page 8
Program Safety Overview	Page 10
Emergency Contact	Page 11
Lost and Found	Page 12

Curriculum

Sound Studies Curriculum Overview	Page 13
Sound Studies Program Themes	Page 14
Goals for Student Learning	Page 15

Letters & Required Forms

Letter to Parents	Page 16
Letter to Chaperones	Page 17
Watch List	Page 18
Release Agreement	

Supplemental Information

The below information is accessible via <u>PDF on our website</u> or via links in the pre-trip e-mail.

Curriculum

Sound Experience Lesson Summaries

Pre and Post Trip Activities

- Activity List
- Adventuress Sail Plan and Specs
- Adventuress History
- Sea Shanties



A LETTER FROM US

Dear Educator,

Thank you for choosing to join Sound Experience for a fun and exciting, hands-on learning experience aboard *Adventuress*! We are sure that your experience with us will be as good as you hoped and expected. Please encourage all adults to take part in the program while on-board. You could observe learning stations, join in singing, or take part in discussions. Educator/chaperone involvement is important in encouraging the group to fully participate. We all play integral roles aboard the ship as role models and partners in educating our youth.

The shipboard leadership team (Captain, Chief Mate and Program Coordinator) will be your on board team to work with once you arrive at the vessel. They will continue to check in with you throughout the program to make sure everything is running smoothly. Because of your familiarity with the students, we ask that your team monitors the participants' behavior and that we work together should any behavioral issues arise.

This pre-trip packet contains important information about your upcoming voyage aboard *Adventuress*. This includes a group leader checklist and a safety overview. There is also a <u>Supplemental Information Packet</u> on our website that includes history of the ship, shanties to learn with your students and a more detailed look into our learning stations.

I will contact you approximately one to two weeks before your trip to cover any last minute details and gather any information about your group and program interests relevant to this trip. We do our best to tailor the experience within what our crew are able to provide. Please do not hesitate to call if you have any questions or concerns.

Sincerely,



Amy Kovacs Partnership Director Sound Experience

(360) 379-0438, ext. 2 amy@soundexp.org



Jenny Huntley Program Director Sound Experience

(360) 379-0438, ext. 5 jenny@soundexp.org





Sound Experience welcomes you to the historic schooner *Adventuress* for a voyage of exploration on Puget Sound. Thank you for choosing this memorable learning experience. Our staff looks forward to sailing with your group.

Mission

Sound Experience sails the historic schooner *Adventuress* to educate, inspire, and empower an inclusive community that works to improve our marine environment and celebrates our maritime heritage.

Vision

We envision a future where everyone values Puget Sound/Salish Sea and the world's oceans and chooses to act as stewards of their treasured waters.

Values

- Transformative Education changing our youth, our communities, and our world
- Learning Organization evolving for and with our people
- · Living Sustainably acting for our waterways
- Partnering sharing our collective strengths
- Integrity doing the right thing
- All Are Welcome





GROUP LEADER CHECKLIST

The following is a checklist to help you and your students prepare for your upcoming Sound Studies Program. Please make sure that all forms are turned in by the date on your email, approximately 2 weeks prior to your trip. If you have any questions, please don't hesitate to ask!

-> For Teacher/Group Leaders:

- Received and responded to Pre-Trip email from Sound Experience
- Complete teacher online registration that includes:
 - Release form*
 - Watch List*
- <u>Getting to know</u> <u>Participant</u> <u>your Group form</u>* <u>Demographics form</u>

Complete <u>Pre-Trip Evaluation</u> (And <u>Post-Trip Evaluation</u> after your trip)

Plan follow up meeting/phone call with Sound Experience regarding goals and logistics

To share with student and parent/guardian 1 month prior to your trip:

- Release Agreement*
- What to Wear and Bring
- Parent Letter
- Chaperone Letter

→ Please bring the following with you the day of your trip:

- Watch List with students divided into 5 Watches
- Name tags on students
- All signed Release forms for students, parents and teachers attending sail

Arrival Logistics:

- **Plan to arrive 20-25 minutes before scheduled program time.** This gives us a chance to let everyone use the restrooms on shore, get students appropriately dressed, meet crew, learn expectations and load gear onto the ship. Your program start time is the time we would like the ship to leave the dock. We would like your group to be able to spend the full program time exploring the wonders of Puget Sound
- Please have your group wait on shore at the top of the dock. Our crew will arrive to greet you about 15 minutes before your sail, assist with preparations, conduct an orientation and escort you to Adventuress.
- Participants need to bring warm clothes and rain gear, no matter what the weather looks like. The weather changes quickly on the water and is always colder than on land. We have extra rain gear on the ship if needed.

*These forms are mandatory. Participants who do not have these signed by a parent or guardian when embarking the boat will not be able to sail.



SHIPBOARD RULES & GUIDELINES

Safety is always our highest priority! In our 30+ years of educational sailing programs, Sound Experience has provided safe field trips for more than 60,000 participants. The following is an outline of safety policies and procedures aboard *Adventuress*.

Adventuress is annually inspected by the U.S. Coast Guard to make sure she's in safe operating condition and able to provide safe programs for participants of all ages. Our Captain and Chief Mate are licensed by the Coast Guard, and all of our staff are trained to prevent accidents and to respond in the event of an emergency. As a participant, you will play an important role in making the ship a safe environment: keeping safety in mind at all times, being aware of the hazards of the ship's environment, and taking precautions to be sure no accidents happen.

Here is a partial list of rules that all participants and crew must follow while on board. Each trip begins with a safety orientation which will explain procedures in more detail.

- \boldsymbol{n} The Captain is in charge of all matters aboard the ship.
- 2 Do not climb in the rigging or on the lifelines unless instructed to do so by a crew member.
- 3 You must wear a life vest whenever you are forward of the lifelines, on the main boom, or in one of the small boats.
- Unck in any loose clothing, remove dangling jewelry, and tie up long hair to prevent getting caught in the ship's rigging.
- 5 Use the handrails and face the ladders when going up or down.
- 6 Listen carefully to instructions—questions are encouraged!
- $m P_2$ Keep hands, hair, and clothing away from blocks and belaying pins.
- 8 Never handle a line unless you are instructed to do so. Always assess the load before you handle a line.
 - Alcoholic beverages and illegal drugs are not allowed on board under any circumstances.
 - Closed toed shoes are required on deck at all times.



HEALTH AND WELLNESS POLICY

At Sound Experience and aboard the schooner *Adventuress*, we are focused on reducing the risk of illness aboard the vessel by monitoring for signs and symptoms of illness as well as practicing general NPI's (non-pharmaceutical interventions; i.e. handwashing, air circulation, daily cleaning of high touch areas, etc.).

If someone is showing symptoms of illness before their trip, our policy is to request that they do not come to the ship and instead stay home. Symptoms include, but are not limited to, fever or chills, cough, shortness of breath or difficulty breathing, headache, muscle or body aches, new loss of taste or smell, sore throat, congestion or runny nose, nausea or vomiting, diarrhea, etc.

Participants on overnight programs are required to take a Covid test before arriving at the ship; this includes crew and all adults on the trip due to the close nature of shipboard life. All crew are current on Covid-19 vaccinations. Sound Experience prefers that students and adults are vaccinated against Covid-19, but it is not required for overnight program participation.

Strategies to support shipboard health:*

1. General:

- Pre-program questionnaires
- Pre-overnight program Covid testing for participants and crew
- Crew are vaccinated and boosted
- 2. Face Coverings/Masks: Face masks are optional on and below decks unless someone is experiencing symptoms or otherwise directed.
- 3. Practice and Model Hand hygiene and Respiratory Etiquette:
 - We will provide resources to practice heightened hygiene
 - Hand sanitizer will be provided in various locations around the vessel

4. Cleaning and Disinfecting:

- The ship will go through a pre- and post- program cleaning.
- All high traffic surfaces, such as handrails, ladder, etc, will be cleaned and disinfected multiple times during a program
- Ventilation fans will be utilized whenever possible to fully exchange the air below decks.

*If a child or staff member develops symptoms or signs of COVID-19 while on program, that person will be separated from the group and will be supervised from a safe distance until we can get them off the vessel. The parents and school will be called and we will follow the local protocols for testing, contact tracing, cleaning and quarantining.



WHAT TO WEAR AND BRING

It is not necessary for students to buy these items. Please let us know if anyone in your group needs to borrow any gear, there is extra rain gear on the ship as well. When preparing for your trip, remember that it is often 10 degrees cooler on the water, and the sun's effects are magnified due to reflection, even on cloudy days. This is a hands-on program, so wear and bring clothes you don't mind getting dirty.

Clothing and other gear

- Mask (optional)
- Warm coat
- Sweater and/or sweatshirt
- Long-sleeved shirt
- Long pants
- Pair(s) of warm socks
- Soft-soled, closed-toed shoes (tennis shoes or hiking boots)
- Warm hat that covers your ears
- Waterproof rain gear (regardless of weather predictions)
 - Rain coat, with hood or rain hatRain pants
- Sun block (it is preferred that sun block is administered prior to boarding)
- □ Water bottle with your name on it
- Bag or knapsack for the above items

Please do NOT bring:

- Personal music devices, digital game or web devices.
- Personal communication devices: Phones may be stowed or used for taking pictures
- Drugs or alcohol
- Any products containing marijuana (THC or CBD): Although legal in WA, it's still illegal federally and under US Coast Guard regulations.
- Weapons
- Cigarettes, legal smoking devices: Smoking in any form is not permitted on the vessel
- Candy, gum, or personal snacks: It inevitably ends up on the deck and is very difficult to remove

Food

On five-hour programs only, bring bag lunches – they will be eaten mid-program. Ideally all lunches are in a large tote/bin for easy access. Having students get their lunches from their individual backpacks takes a lot of extra time and will likely mean a longer lunch and therefore shorter learning station time. Please inform our office if there are any food allergies in your group that we can prepare for on the ship.

We encourage you to use recyclable materials in packing your lunch. We sometimes catch bottles, cans, plastic wrappers, and other trash in our plankton and microplastic sampling nets. You can help reduce that litter by re-using containers and recycling your trash.



WHAT TO EXPECT

When you Arrive

When you arrive at your scheduled port, you will be greeted by the ship's Program Coordinator (PC) and crew. If students need to use restroom facilities, please let the PC know and they will direct you to them. The PC and crew will help facilitate the boarding process for your group and their gear. Please support the instructions of the PC and the crew. Be sure to check in with the PC if there has been any new information, requests or to turn in any additional paperwork.

The Captain, the Mate and the Program Coordinator will work together with the crew to facilitate your groups' experience over the duration of the trip. Please feel free to speak with them if you have any questions or concerns.





Bathroom Facilities

There are three heads (marine toilets) that are located in the passageway between the main cabin and the foc'sle (forward cabin). Each head has a toilet and a sink. They work a little differently than regular toilets so the crew will help everyone to learn how to use them and are always happy to answer any questions.

Cell Phone Policy

Since you and your class will only be on the ship for a short time, we ask that you and other adult chaperones limit their cell phone use and be present in the shipboard lessons and activities. If you have a text or email you need to attend to, please do so quickly. If something comes up and someone needs to take a phone call, please check in with the Program Coordinator and Captain and they will help you to find a quiet place to do so. You may see the Program Coordinator and/or Captain with their phones as they are important for photos and an aspect part of our emergency response system. Please feel free to use your phone as a camera during the program!



WHAT TO EXPECT





Gear Stowage

Students will be given a specific place to store any gear they may have, likely in the deckhouse.

Student Expectations while on board the Ship

Sound Experience expects that all participants will come prepared to put forth their best effort, try new activities, work as a part of the group, and follow instructions, especially where safety is concerned. If any issues arise we will have a meeting with the student, Captain and Trip Leader to discuses next steps.

Chaperone Expectations while on board the Ship

Chaperone involvement is important in encouraging the group to fully participate. Chaperones are active members of the group on board. Their main role will be to support the crew and students in the Watch they are assigned to. They will help with student safety, and encourage group participation. Please be sure to share the Chaperone Letter, on page 16 with each chaperone. The Program Coordinator will also meet with them once they arrive to the ship.

Questions?

Please contact the Program Director prior to your trip if you would like more information or have any questions about your voyage. We love to hear from participants and would be glad to help if you have any questions or concerns. You can also visit our website at www.soundexp.org for more information and for short biographies of the crew you will be working with during your voyage.



SAFETY OVERVIEW

Safety Procedures during Sound Studies Voyages

When students arrive at the marina, and before they step on the dock, they are gathered in a group and given their first welcome and safety orientation. Our Program Coordinator asks the students to adhere to a full value contract (5 finger contract) including safety, respect and having fun.

At the end of this on shore safety orientation, we will divide the group into five small Watches, or groups. Students then make their way to the boat with their crew Watch Leaders. The Chief Mate will greet the group at the ship and will go over a few more safety items before welcoming everyone on board.

Once students are on board the vessel but before the ship leaves the dock, they are addressed by the Captain, who will share Sound Experience's priorities:





The Captain then discusses basic safety protocols, delineates the off-limits areas of the vessel, answers questions, and demonstrates the proper way to wear a life jacket. Our vessel carries 60 Type 1 PFDs or lifejackets. Because we are a USCG inspected passenger-carrying vessel operating on the navigable waters of the United States, participants are not required to wear a life jacket during our programs (similar to a ferry).

We motor and sail during the program. The vessel motors when leaving and returning to the dock and at any other time the Captain determines it is prudent to do so. When under sail with youth groups, the Captain determines how many of the four working sails the ship will set. This decision varies from program to program and is based on weather conditions, vessel traffic in the area, and program goals. *Adventuress* is always operated in a safe manner.

For more information or clarification of our safety procedures, please call the Sound Experience office at (360) 379-0438. If you would like to speak with teachers or administrators from other groups that have participated in our programs, we will be happy to give you their names. By far, the best way to understand the quality of our program and our commitment to safety is to personally join us and observe a program. There is a guest space available on most programs—please call the office to reserve a space.



SAFETY OVERVIEW

Staff to Participant Ratio

Our low student to crew ratio (6:1 or lower) ensures that students remain under constant supervision at all times during the course of the programs. Our crew have been trained in a variety of techniques to work with conflict that might arise, but will also rely on the Trip Leader and Captain for additional support and communication during any participant conflict.



Our Crew

Sound Experience crew consists of a Captain, First/Chief Mate, Program Coordinator Engineer, Galley Coordinator and at least three Environmental Educators. Each crew member is selected on the basis of environmental and marine science background, ability to teach and work with youth, ability to supervise, and sailing skill. Every crew member is required to have current First Aid and CPR or greater certification and undergoes State and Federal background checks. Before participating in programs aboard the ship, crew members complete extensive training designed for safety and operation of the ship as well as program implementation. Every crew member is required to be fully vaccinated.

More important than any of the quantifiable criteria is our requirement that the crew be mature, responsible, and able to provide a safe, enjoyable learning experience for your students. The Captain and First Mate are primarily responsible for the safe operation of the vessel. The Program Coordinator organizes what happens during the trip and makes learning opportunities available to you.

Teacher Expectations while on Board the Ship

If you are the Trip Lead for your group, you will be working closely with the Shipboard Leadership Team (the Captain, Chief Mate and Program Coordinator) throughout the trip, to make sure the groups goals and needs are getting met. Feel free to go to them with any questions, concerns or comments. Because of your familiarity with the students, we ask that your team monitors the participants' behavior. If a participant repeatedly behaves inappropriately or interferes with other students' learning, you will be asked to help the participant resolve their situation. The participant will be welcome to rejoin their group when you think it is appropriate for them to do so.



SAFETY OVERVIEW

Page 3 of 3

Emergencies

All of our crew are trained and certified in First Aid and CPR. In addition, several crew are trained in emergency response and remote medicine. The ship is close to onshore emergency facilities by rescue boat or the Coast Guard. Medication brought to the ship must be clearly labeled with participants' full name and dosage. For youth trips, all medications will be kept and distributed by the Medical Officer aboard.

Questions and Emergency Contact

For general questions during trip, please call (360) 379-0438 x1 and leave a message at the office line and someone will call you back. You can also email the Program Director (jenny@soundexp.org) or Partnership Director (amy@soundexp.org) and they can help you.

If you have an emergency and must contact the ship or reach your child, please call the Executive Director Catherine Collins at (206) 353-6119. We can relay emergency messages to the ship as necessary and coordinate any additional steps that might be needed.

Lost and Found

Items left on the ship are returned to the office on a semi-regular basis. Please note that if you leave something on board, it may not be brought to our attention until two or three weeks after your trip. Please email the Program Director and let us know if you think you've left something behind, and we'll do our best to find it. Any usable items that are not claimed after two months are donated to local charities.





CURRICULUM OVERVIEW

Sound Studies programs are designed to educate students about the wonders of Puget Sound and ways they can help protect it. Our innovative, hands-on teaching strategies, conducted under sail on the waters of Puget Sound stimulate students to learn by making science real, accessible, and exciting. The Sound Studies program helps satisfy Next Generation Science Standards and connect to NOAA's <u>Ocean</u> and <u>Climate</u> Literacy Principles

Sound Experience uses a variety of developmentally appropriate strategies to meet the diverse learning needs of our participants. Within an experiential framework, Sound Experience utilizes hands-on learning, critical thinking skills, and large and small group interactions.

During the program, students work cooperatively to set *Adventuress*' sails. Students rotate through five discovery stations that can include Marine Life, Plankton, Ocean Acidification, Nautical Skills, Navigation, Mechanical Advantage and Life Aboard Ship. On most programs, we have a break in the middle of the program for a moment of silence and a musical or dramatic presentation. The following information outlines the combinations of stations you can choose from as well as the goals and activities on which we base our learning stations. This information will assist you in integrating the Sound Studies program into your classroom curriculum.

Key concepts that are woven through the stations incorporate the seven <u>Ocean Literacy Principles</u> and include habitat, adaptations, resource management, food chains, cooperation and human impact.





You will be able to choose your curriculum theme and goals when filling out the online "Getting to Know Your Group" form. Additional details can be discussed with the Program Director prior to your trip.



SOUND STUDIES **PROGRAM THEMES**

Sound Experience offers four theme options for your trip. Each has a specific selection of learning stations and activities that compliment each other to create a cohesive learning experience. In the "Getting to Know your Group" online form, you will choose one of the themes for your program.





Emerging Issues in the Salish Sea

Identify major environmental issues of the region and learn how we as a community can have an impact.

Learning Stations:

Plankton, Life Aboard Ship, Marine Debris, Nautical Skills, Ocean Acidification

Marine Trades

Learn about the importance of the marine trade industry and its impact in our region.

Learning Stations:

Life Aboard Ship, Marine Debris, Nautical Skills, Ocean Acidification, Mechanical Advantage

Marine Ecology

Discover a deeper understanding of the Salish Sea and its inhabitants.

Learning Stations:

Plankton, Marine Life, Life Aboard Ship, Nautical Skills, Ocean Acidification

Becoming a Mariner

Explore the many skills required to become a mariner on the Salish Sea

Learning Stations:

Marine Life, Life Aboard Ship, Nautical Skills, Navigation and Mechanical Advantage







GOALS FOR STUDENT LEARNING & ACTIVITIES



Environmental Understanding

- Identify where their home is in relation to the ship on Puget Sound by using charts and navigation tools.
- Research an aspect of Puget Sound Ecology to present to the group using on-board resources (books, guides, crew interviews, data collection using observation tools)
- Participate in hands-on activities, games, observation and discussions around the topics of: watersheds, ocean/estuarine features, marine foods webs, human impact on the environment, biodiversity, marine animal (mammals, invertebrates, birds) ecology, natural history, climate and habitat.
- Have a positive, direct, and prolonged on-the-water experience sailing aboard Adventuress on Puget Sound.

Leadership

- Come up with a personal or small group project they can present during an evening program based upon some thing they have learned during the trip.
- Identify personal and group learning goals and objectives and actively work toward them.
- Engage in community building activities, including singing, skits, and group presentations.
- Participate in setting sails, taking the helm, and community duties (evening program entertainment)

Stewardship

- Take the time to get to know the members of their Watch and the whole crew and how each contributes to collective goals.
- Monitor the daily use of resources aboard the ship and present them to the group.
- Participate in daily stewardship duties (chores, dishes, meal prep, etc.).
- Learn something of the cultural and maritime history of the area as it relates to natural resources (consumption, trade, transport, conservation, etc.)
- Stand at least one hour of anchor watch.
- Live in close proximity to others.
- Reflect on the needs of others and engage in care of those needs.

Dear Parent/Guardian,

Your child's class will be joining Sound Experience for an exciting, informative and fun learning experience on the Salish Sea. Sound Studies programs are environmental and maritime educational field trips which involve hands-on exploration of the Salish Sea from the deck of a 133-foot sailing vessel.



Sound Experience shares with you the goal of a safe, enjoyable education experience for your child. Our ship, the historic schooner *Adventuress*, is large, stable and certified by the US Coast Guard to carry passengers. *Adventuress* meets or exceeds all applicable Coast Guard and FCC regulations, is inspected annually for safety by the Coast Guard, and carries all required safety equipment, including life jackets for all participants. Sound Experience crew are fully trained in safety procedures. *Adventuress* carries full liability insurance for all participants while on board the vessel and additionally insures the school as well.

The Program

Before boarding, students will assemble ashore to meet the crew. Students are divided into small groups, with approximately 4 to 7 students per group. Each group has a designated Sound Experience crew member who will be their teacher and supervisor for the entire program. Before motoring away from the dock, the entire group will receive a safety orientation from the Captain informing them of appropriate behavior, where they may and may not be, safety equipment, etc.

Once the vessel is underway, students may help set up sampling devices, such as a plankton tow. They will be asked to haul on the halyards while singing sea chanteys to help set *Adventuress'* sails. The groups rotate to each learning station, participating in hands-on activities which may include examining marine life, plankton, as well as assisting in steering and navigating the vessel.

What we ask of you:

- Please read, sign, and return the enclosed Release Form and Health and Wellness Policy
- Please assist your child in preparing for their trip by reviewing the "What to Wear and Bring" list
- If your child has medications for bee stings, allergies, asthma, etc, please ensure that they bring these with them and that their teacher knows about them.

The Sound Studies program is a special opportunity for your child to have an on-the water experience that will help them develop an appreciation and better understanding of the Salish Sea ecosystem, and an enthusiasm for science and maritime as subject areas of great importance and fun. All of us at Sound Experience look forward to your child's class joining us.

If you have any concerns or questions, please contact your child's teacher or our office.

Come sailing again!

Sound Experience is a membership supported organization. Membership includes 30% discount on all Public Sails, 25% discount on our merchandise, 10% discount on program fees, be first to hear about our schedule, seminars, events, festivals and volunteer opportunities and a beautiful Member sticker. With your membership dues, you can help us protect the Salish Sea and the Puget Sound through education and preserve our maritime heritage. Memberships help offset program costs, enabling us to offer educational experiences to Puget Sound youth and adults. For more information visit <u>www.soundexp.org/membership</u>.

Sincerely,



Amy Kovacs

Partnership Director Sound Experience (360) 379-0438, ext. 2 amy@soundexp.org



Jenny Huntley

Program Director Sound Experience (360) 379-0438, ext. 5 jenny@soundexp.org

Dear Group Chaperone,

We are pleased you will be joining Sound Experience for a voyage of discovery on Puget Sound aboard the schooner *Adventuress*. It is our hope to provide an enjoyable, memorable and educational experience for all. Adult chaperones have many options throughout the program. It is our intent to involve you and to help you feel a part of the program, so come prepared to hoist sails and get your feet wet!



The Sound Studies program is presented in a Watch format. Students are typically divided into three smaller watches, each led by a crew members. Together the students and crew learn and perform daily ship duties, learn and assist in safely sailing the vessel, become engaged in the environmental education curriculum, and enjoy life aboard the ship.

Ways for you to participate during the program:

Join a group: Spend each day with the students as they experience the wonders of Puget Sound. However, we ask that you refrain from answering questions addressed to students.

Assist with sail handling: The crew would be glad to share their knowledge of the ship and sailing in exchange for your help in trimming the sails.



Relax: Perhaps you would most enjoy a chance to experience the beauty of Puget Sound from your own quiet corner of the ship.

Ways you can be helpful to our staff and your group leader:

- **Crowd Control**: There are several times during the program when one person is making a presentation to the entire group. That person would greatly appreciate any assistance you can provide in helping the students around you to stay focused. If a student near you is having trouble paying attention, a tap on the shoulder or a shake of your head would be a big help.
- **Pole Model**: Listen to the Captain's safety talk and participate in shipboard orientation, making sure what you do follows those guidelines. We realize that you may be familiar with boats and with a different way of doing things, but it really helps to avoid confusion with the students if they see you follow *Adventuress'* guidelines.
- **Feedback**: We are very interested in what you think about our program. We would love to hear any thoughts you have about the students' experience, your own experience and any suggestions you may have on how we can make the program better.

We hope that you have an enjoyable experience with us. Our crew looks forward to meeting you on the ship. Please do not hesitate to call if you have any questions or concerns.

Sincerely,



Amy Kovacs

Partnership Director Sound Experience (360) 379-0438, ext. 2 amy@soundexp.org



Jenny Huntley

Program Director Sound Experience (360) 379-0438, ext. 5 jenny@soundexp.org






Please divide your group evenly into groups, called Watches. Students will be rotating through the learning stations with their Watches, please be conscious of personality conflicts and other dynamics. Bring this with you the day of your sail. If you have less than 30 students please divide them into 4 Watches.


Watch 1

1	6
2	7
3	8
4	9
5	10


Watch 2



Watch 3



Watch 4



Watch 5

